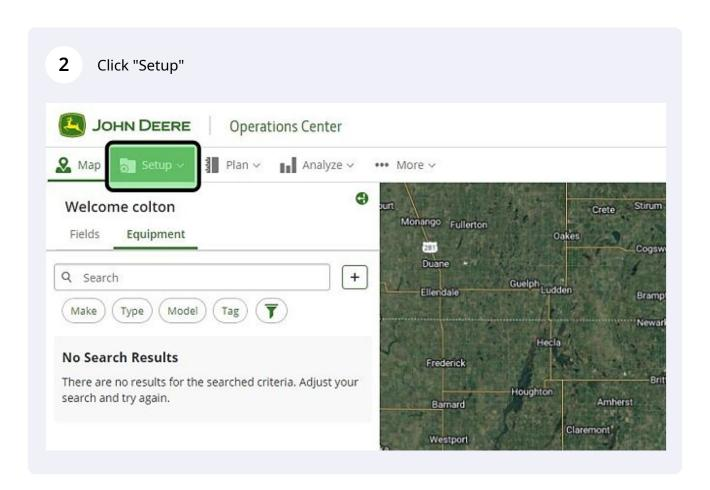
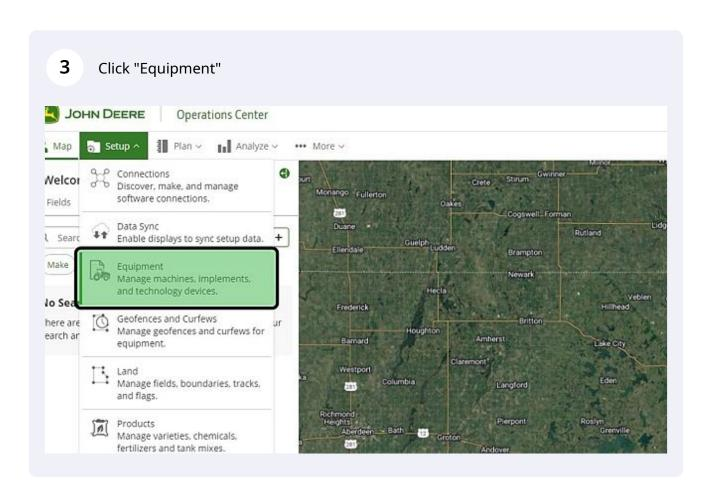


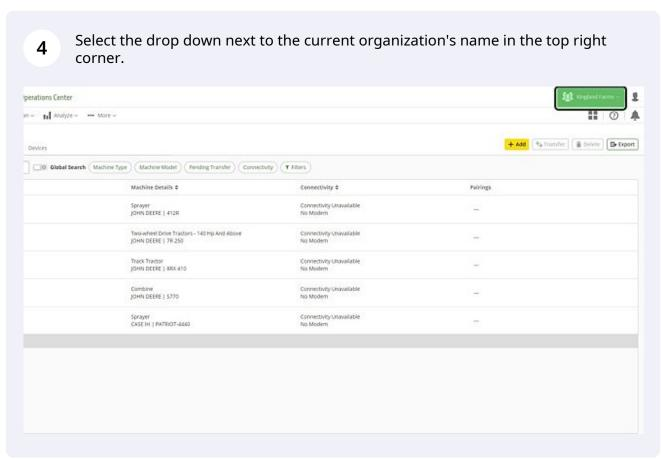


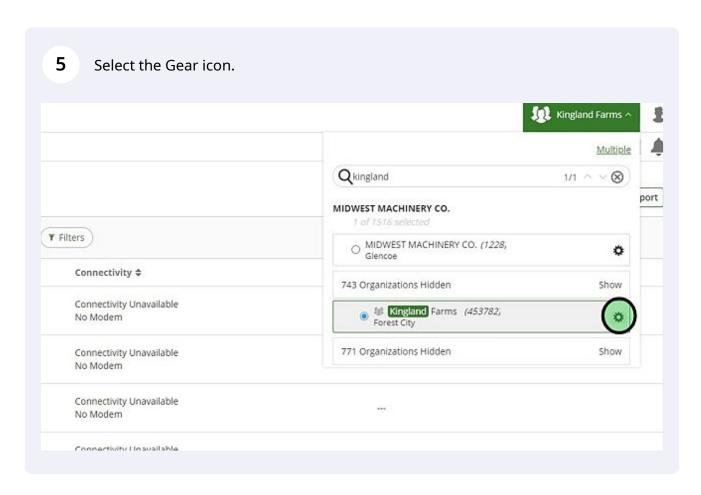
Turning on JDLink Connectivity

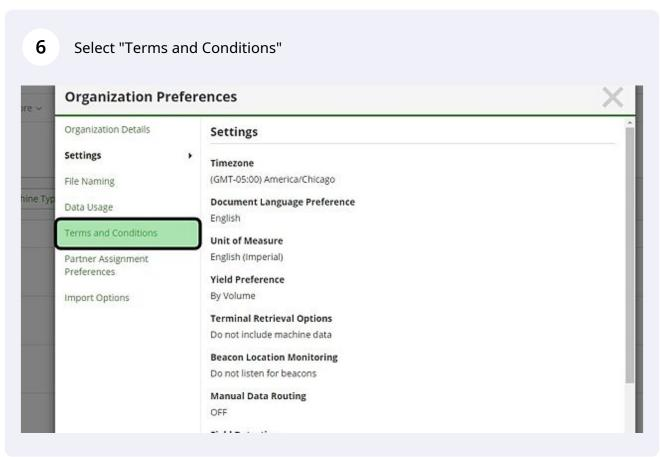
1 Navigate to Operations Center



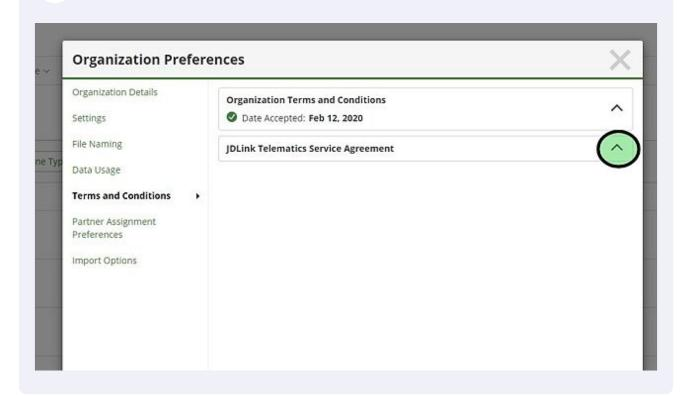




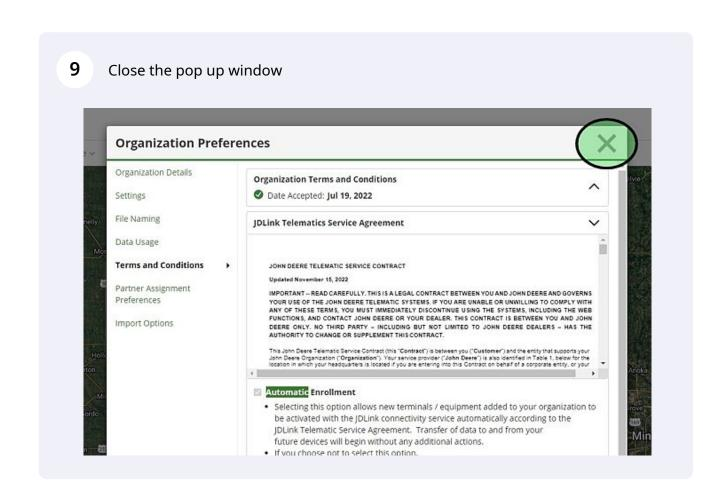




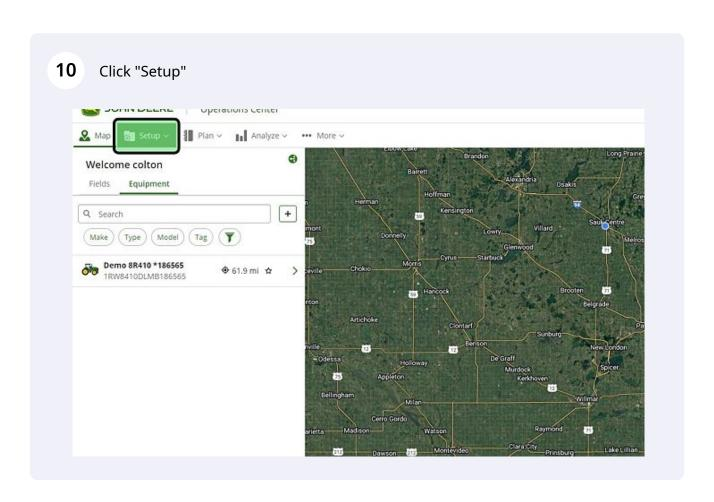
7 Select the drop down for JDLink Telematics Service Agreement.

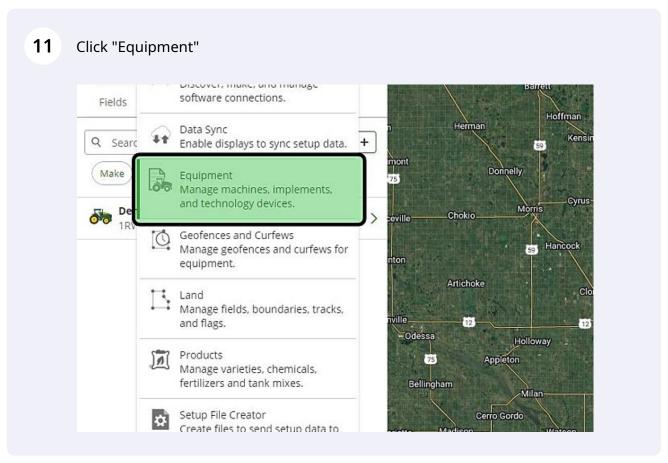


8 Check the box next to Automatic Enrollment to turn on. ₩ Date Accepted: Jul 19, 2022 settings File Naming **JDLink Telematics Service Agreement** Data Usage **Terms and Conditions** JOHN DEERE TELEMATIC SERVICE CONTRACT Partner Assignment IMPORTANT -- READ CAREFULLY. THIS IS A LEGAL CONTRACT BETWEEN YOU AND JOHN DEERE AND GOVERNS Preferences YOUR USE OF THE JOHN DEERE TELEMATIC SYSTEMS. IF YOU ARE UNABLE OR UNWILLING TO COMPLY WITH ANY OF THESE TERMS, YOU MUST IMMEDIATELY DISCONTINUE USING THE SYSTEMS, INCLUDING THE WEB FUNCTIONS, AND CONTACT JOHN DEERE OR YOUR DEALER. THIS CONTRACT IS BETWEEN YOU AND JOHN DEERE ONLY. NO THIRD PARTY - INCLUDING BUT NOT LIMITED TO JOHN DEERE DEALERS - HAS THE Import Options AUTHORITY TO CHANGE OR SUPPLEMENT THIS CONTRACT. This John Deere Telematic Service Contract (this "Contract") is between you ("Customer") and the entity that supports your John Deere Organization ("Organization"). Your service provider ("John Deere") is also identified in Table 1, below for the location in which your headquarters is located if you are entering into this Contract on behalf of a corporate entity, or your tomatic Enrollment Selecting this option allows new terminals / equipment added to your organization to be activated with the JDLink connectivity service automatically according to the JDLink Telematic Service Agreement. Transfer of data to and from your future devices will begin without any additional actions. · If you choose not to select this option, you can enable eligible terminals/equipment for the JDLink connectivity service as they are added to your organization.

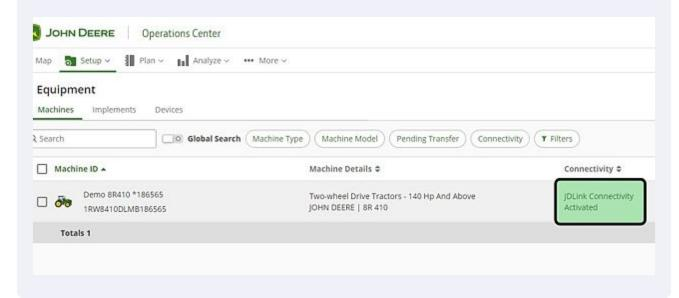


Verifying JDLink is Activated on Equipment





Verify that JDLink Connectivity is activated, and click on connectivity to see more information



Verify the connection as well as current hours and last call in time at the bottom by clicking on the piece of equipment.

